

Developed for the GSSCC by Racine Hyatt GSSCC #3891



GSSCC Trial Manager Program

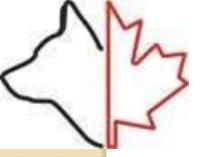
- Designed for GSSCC members in good standing
- Participants will be certified by the German Shepherd Schutzhund Club of Canada after:
 - Completing the GSSCC TM training program
 - Achieving a minimum passing grade of 70% on each theory and practical application evaluation
 - Answering test questions and completing the trial summary sheet properly for 5 dogs.

 The goal is for each club to have a member certified as a Trial Manager (at the very least, clubs should have access to certified Trial Managers within each Region)



Program Outline

- Introduction: What is a Trial Manager?
- Lesson 1: GSSCC Policy, Procedure & Trial Rules
- Lesson 2: Official Documents
 - Prep & Completion
- Lesson 3: Duties & Responsibilities
 - Role in trial preparation
 - Day of Trial
 - Wrapping up / Document distribution *w/SV Judge and/or multiple Judges
- Lesson 4: Requirements for Certification
 - Participants will be required to demonstrate an ability to organize a Mock
 Trial and answer test questions. There will be 5 dog/handler teams at various
 levels and each with a unique problem. Trial Summary sheet must be
 completed correctly.



Introduction: What is a Trial Manager?

• Responsible for the entire trial.

Wrap up:

Assist the Judge:

-during competition

-score books

-awards presentation

-essential documents

-file according to the

Rules

Q&A w/effective solutions

Post Trial

Support competitors:

-assemble files w/required documents

-review & confirm eligibility

-during competition

*order of performance

*ensure consistency of performance environment

*tracking conditions

*blinds/equipment changed for OB

and Protection

*presence of people on the trial

field

-trial assistants ready

-tracklayer

-group

-helpers

Trial Day



Pre-Trial

Facilities:

-area for Judge to prep doc's

-tracking fields

-letter of permission

-tracklayer

-equipment

Sport field

-equipment

-paint for marking

-helpers

Document collection & preparation:


-competitors

-club

-Judge

-GSSCC / SV

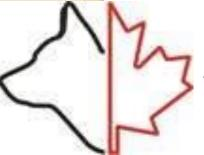
*Page 8 GSSCC Trial Rules



GSSCC Trial Manager Criteria

Trial Manager must:

- be a member in good standing of the GSSCC
- have successfully completed the GSSCC Trial Manager
 Certification program / tested out of the TM Program or been appointed by the TM Program Coordinator or Head Judge
- demonstrate knowledge and understanding of:
 - IPO Trial Rules and Procedures
 - GSSCC Forms and their use.
 - GSSCC and Regional Policies and Procedures



A Trial Manager represents the Club, the GSSCC and the Sport.

A professional, well organized Trial Manager will leave a lasting, positive impression with the Judge which reflects well on the development of IPO in Canada. In order to protect titles earned and preserve the integrity of the event, he or she will know the **Rules** and have a working understanding of the **Policies** and **Procedures** of the GSSCC.

The Trial Manager must contact or ensure someone contacts the judge before they arrive to confirm attendance and see if there are any special requests.

GSSCC Policy Manual

Section 16(c) All appointed and elected officials, including Trial Managers, helpers and tracklayers must be GSSCC members in good standing.

Section 17.2 – TRIAL MANAGER

- 17.2(a) This person is responsible for any trial they are named Trial Manager
- 17.2(b) This person must follow and enforce all rules as set out in the GSSCC Trial Rules
- 17.2(c) As of January 2019, all Trial Managers will have to be certified through the GSSCC Trial Manager Program in order to perform any Trial Manager duties at a trial

Section 17.3 –GSSCC TRIAL MANAGER COORDINATOR

17.3(a) This position is appointed by the GSSCC Board of Directors following the guidelines set out in the Trial Manager Program 17.3(b) This person is responsible to oversee, administer and ensure all Trial Managers follow the Trial Manager Program 17.3(c) This person reports to the GSSCC Head Judge

GSSCC Procedures Manual

- s.4(a) Clubs hosting a trial shall designate a **Trial Manager.** The club shall ensure that the designate is thoroughly familiar with the responsibilities of the position.
- s.4(b) Applicants must complete the certification per the Policy Manual, see Policy - pending.
- s.4(c) Applicants can receive certification by successfully participating in a Seminar for **Trial Manager** certification.



Table of Contents – Procedures Manual Pages 83-84

Events - Sections 27-33

- 27 How to Schedule a Club *Sanctioning Trial
- 28 How to Fulfill the Requirements of a Club *Sanctioning Trial
- 29 How to Schedule a Trial
- 30 Hosting the Canadian GSD Championships
- 31 Hosting Regional Championships
- 32 Hosting National Seminars
- 33 Hosting Regional Seminars

^{*}the term "Sanctioning" may be replaced with "Accreditation" pending approval of the BOD

As per s.3(a) Policy & Procedures s.28(c) adherence to the Official *Trial Rules*

Copy of the Trial Rules can be found on the GSSCC website under Official Documents. Trial Checklist

Trial date:	Judge:	Trial Chair:	GSSCC#
	•		ger:GSSCC#
		Track Layer:	GSSCC#
		Helper(s):	GSSCC#
			GSSCC#
rial Prep:		Judge Prep:	
) GSSCC Trial Request		() Book judge	
) Flyers / Facebook Eve	•	() Flight	
) Ad in Shepherd Sports		() Hotel / accommodation	
	()	Transport from/to airport, hotel	
) Host hotel		() Judge's sheets	
	()	Judge's gift	
rophies:		Sponsors:	
()Certificates		оронзога.	
	BH ()High TR	()High OB () High Protect	ction
)2nd ()3rd ()High IPO3 ()2r	
():g.: O : ()2:10 ()0:	a ()g 02 ()2.1d ()6.d (14 ()514
H Co-ordinator:			
)spray paint ()group ()location for traffic	test ()bike ()vehicle ()cro	wd ()jogger ()safe dog
racking Co-ordinator:_			
)fields ()stakes ()f	lags to mark field	()articles ()maps ()sign	S
bedience Co-ordinator		 , , , , , , , , , , , , , , , ,	
)spray paint ()group	()dumb bells ()jump ()A-frame ()guns /	ammo
rotection Co-ordinator:		-/indicate / Names and int	
)blinds ()sleeves ()v			
Helper(s):			
D Co-ordinator:			
	os ()signs ()v	 vater [dogs & handlers] ()firs	st aid kit
jioodiioii/iodio ()iiid	oo ()oigilo ().	vator [dogo a rialidiolo] ()	ot ard rat
affle Co-ordinator:			
)tickets ()draw bucke			
, , ,			
udges dinner ()location	n ()reservations		
(itchen - Co-ordinator:_		Shopping:	_
	ch / dinner ()	plates/bowls / cutlery / napkins	
)menu board	()cups [coffee/beer/wine]	
)tab book / cash box			
Bartender:			
)tab book / cash box			
tald Bass Os sadt 1			
ield Prep Co-ordinator:			
)outhouse [clean / TP /	wipes / spray]		
)grass cut & trimming		()sound system	
)score board / markers	laroup w/oboir- /	wotor ()flags	copy in handout
)canopies []trial Sec. [Igroup w/chairs /	water ()rrags	cop, iii iiaiidodc



Lesson 2: Official Documents Preparing & Completion

- Event Booking Procedure
 - → Judge Request / Judge Coordinator
- Trial Preparation (with / without Trial Chairperson)
- Essential Documents
 - → Letter of Permission for use of Tracking Fields if required in your area
 - → Entry Form
 - Competitor document requirements
 - → Judges Field Sheets (GSSCC)
 - → BH Test
 - → Trial Summary Sheet & Scorebooks



Sample Judge's Sheet / Field Sheet

GSSCC	00000	HEET - IPO			100 A	None des Guestes Warre of Dog		Kindrings/Str	NY NY Cats	slague Na:
		This section c	an be co	mplete	d.	JPO 1, contd.			Note	Davis
PR1 - IP01 - VP01 - FPR	A COLUMN TO THE REAL PROPERTY.				_	18 - Unteroranungslastunger	n (within the FPR) / Obedience (omitted	for FPR)	Rating	Points
robogoleau Trial Sec.	Richer/Judge:		CosumDate:		_	1 Credition Healing off least			0.141000	20
andoEkrocHander.	Variand Club		Mp-Nr. Member		_	A STATE OF THE PARTY OF THE PAR		\longrightarrow	_	10
guidioux Owner.	Lauband Club :		Mg-lik Member	whip Wa:	_	2 Gouluogratin motion				10
are der trumbed Warre of Dog:			NAMES OF THE	Catalogue No	8					
Z-bioBegNa: TAN	tic/Tattoo (bear Breed	Wuday Date of	Birth:		Ablegen in Wirthindung mit. 3. Hierark ommen /		i		10
Hert of tracking raw, Lavert		ana anamai	Name of Street	-current		Down with recall			S 5	S1120004
rgelants der Unbefangenheitssüberpr		ty test: Besteroles/Pa	ma / Nichi basi	Candian/Fall		Bringen sufebener Erde (Bringholz - 650 gr.)			- 5	40.
Air Phabe Clie Phantin Xigg / The do	gahowa.	2400			- 83	Retrieving on flat				
						(656 gr dumbell) Gringen über die Hünde		$\overline{}$		15
A - Fährtenarbeit (welfes twe	APRII) / Tracking (omit	tted for APRI)	190			g 11,00 mih, Bringhotz - 650 gr.) / Retrieving over meter kiring		I	1	
			£16		100	(650 gridumbell) Bringen über eine Schrägvand		\longrightarrow	- 1	15
Colouxispe / Tradition		Cultivarion / Track N	0			(1.00 min, Bringholz - 650 pr.) /			1	12
						Retrieving over scalinglingle wall (1.60 meters, 650 gr dumbell)				terransis e-
Golegh, um / Beld at:	Ultr/o'dlock	experience um / tracked	-	Ultr/o	clock	(department/department)			7	S.40.S
egentante werden aufgenomme	verween / Articles will b	e picked up / indicated	21		-	Vertexwend out with down			A 3	S-102 L
ustarbeitung einer mindestens 500 Schall Jegenstände (Auserbeitungszeit 15 Minut	tlangen, mindesters, 20 Minute	nalen Eigenführte 2.5chenkal, 2.W	lnkei (da 90°) 2 d	em HF gehöler	ide	distages out or distributed in the control of the c				40.
ingentsinde (Ausarteitungszeit 15 filmut selanging to handler (tracking time 15 i	ery (Tracking a min. 200 pace li minutes).	ong own track, min. 20 minunes i	old, 3 legs, 2 com	ners (ca.90°),	articles	Long down under detraction	400		3	3 32
elebendation / Steetch of track:	10	Nichiarurial / Judge's Eve	duation:		\neg		CONTRACTOR OF THE PERSON OF TH	MT / TOTAL 100	Prices I	LUGE
						1 C - Schulzdienst (william bei f	PR) / Protection (omitted for FPR)		Rating	Pointx
						Genieves canb denimate: Searching the blinds				
						Gelecund laubalisa		$\overline{}$		5+5
						Wold and bank 2 HF meldet abrufen (abholen)		- 1		
						Handerreports: pick-up or call off dog				
						Vertinderung eines. Fluchtversuches des Heffers. Preventing escape of the helper				20
								\longrightarrow	\rightarrow	- 30
						Abwehr eines Angriffes aus der Beryschungsphasse				
						Defense against an attack during guarding phase		I		
						100000000000000000000000000000000000000		\longrightarrow		20
						Angriffauf den Hund zust der Gewegungs Attack on the dog out of motion				
							GESA	MIT / TOTAL 100	2: 3	1 1 1
		9	HPZT	T NON- I I	AUGUS T	Sycurburges decident	155-Generalize / TSB Evaluation	Gospetinia Total Perfo		
		GORGON LANCE	Max. Points	Rating 1	Points	Comments about the handler	a superior to the superior superior (COO)	100000000000000000000000000000000000000	milatios E	Wellieron
		Staying on the track	751				"a" (pronounced)	Caleta / Track	3 1	- 4
		2 Gegeostinule 2 Articles, 10 + 11	1000					Obedience		
		2 Gegenoldenie	21				''vh'' (present) ''ng'' (insufficient)			



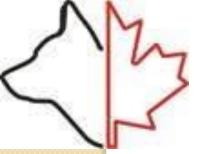
Trial Summary

This is the single most important document of the Trial - and the one which typically has the most errors.

Print off several copies

Practice filling it out

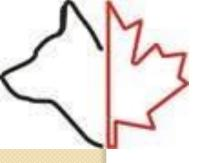
Use the preformatting online (or print clearly) so GSSCC volunteers can easily audit the forms and create Word docs for the website





TRIAL SUMMARY SHEET

Type of trial (please indicate with X): Accreditation AD only 8H only Club :				X Regional Championship Canadian Championship														
Address of event (incl. ci	ty/to	own,	prov	rince): 11	Farme	rs Ro	ad, Oz	ON									
Judge(s): A Judy Garla	and				В	sam	e					C		s	ame			
Trial Manager, Email add	ress,	GSS	CC#/						rtyp @hotr				7/	1'1	8			
				1000	II/cs-				ludge									
Please indicate the total	num	ber	of tit	les e	nter	ed in	trial	(includ	Se ALL o	ogs w	hethe	r they	pass or	fail):				
Breed / Sex of dogs entered: BH AD			IPO			FH			TR			ОВ	10-3		APR			
areed / sex or dogs entered.		Bes	~	1	2	3	1	2	IPO	PO 1	2	3	1	2	3	1	2	3
German Shepherds:	M																	
German anepierus.	F																	
Other Breeds:	M																-	
2007.2007.5	F																	
Warning .	M																	
Totals:	F																	
TOTAL Number of Titles En	tered:									Ť					- "			
Trial Date, Start/End Times					1.						1.							
1 st Trial Day: Date June 6	17			Trial St	art Tir	me:			o'cloc	sk.	Trial	End T	ime:			o'cl	lock	
2 rd Trial Day: Date				Trial St	tart Time: o'clock Trial End						End T	Time: o'clock						
3rd Trial Day: Date				Trial St	tart Time o'clock Trial End						End T	Time: o'clock						
(Trial end time after	r preser	ntation	of the I	ast dog	. Addit	tional no	ote: the	comple	ote trial	is cond	luded i	after the	e award	ds prese	ntation)		
Trial Assistants: (include nar	ne, G	sscc	# / ex	piry)										100000		601		
Tracklayers:																		
Name: Joe Tracker	Na	me:					Nan	ne:					Name:					
GSSCC#/Expiry 4568/118	GS	sscc.	/Expiry	S.			GS	OC#/	Spiry				GSSCC#/Expiry					
No. of tracks laid / Level 1xIP02 / 1xIP03	No	of tra	cks laid/	Level	No. of tracks laid / Level No. of tracks laid / Level													
Protection Helpers:																		
Name: Chris Helpsakot	sipsalot Name:						Man	se:					Name	E)				
Annual Control of the	GS	900 #	/Expiry	9			GS	900 # / I	spiry				GSSC	C#/Ex	piry			
GSSCC#/Expiry: 3456/118	No. of dags worked / Level No. of dags worked / Level 1xPO1 / 1xPO2 / 1xPO3					No. of dogs worked / Level							No. of	dogs w	orked/L	eve/		
	1																	



Sections to be completed by the Judge at the end of the Trial

The Tattoo/MC check must be completed by the Judge to be in compliance w/the rules



TRIAL SUMMARY SHEET

						Region: Ontario Date of Event: .							t: J	une 6	5, 20	17		
pe of trial (please indicate with creditation AD only	X): BH on	iy .		Club	X	Region	al Chan	npionsh	1p	Cana	dan O	hampio	nship					
ddress of event (incl. ci	ty/t	own,	prov	rince): 11	Farme	ers Ro	ad, O	z, ON									
udge(s): A Judy Garla	ind	200000	e about	0.10.00	В	sam	ie		72.0900			C		s	ame			
rial Manager, Email add	ess	, GSS	CC#/	Expi	(A)				ehotr				7 / -	1*18				-
*				То	with the same				Judge		-							
ease indicate the total	nun	ber	of tit	1770	-	1	-	UDW-00	HONOR ST	_	hether	they	pass or	fail):				
					IPO			FH			TR			ОВ	1,10		APR	
Breed / Sex of dogs entered:		BH	AD	1	2	3	1	2	IPO	1	2	3	1	2	3	1	2	3
	M																	
German Shepherds:	F																	
012400000000000000000000000000000000000	M																	Г
Other Breeds:	F																	
75	M																	П
Totals:	F				Г													Г
TOTAL Number of Titles Ent	ered																	Г
ial Date, Start/End Times																		
Trial Day: Date June 6				Trial S	Start Time: o'clo					ck Trial End Time				o'clock				
M Trial Day: Date				Trial S	Start Time: o'clock Trial E					End T	d Time: o'clock							
Trial Day: Date				Trial S	ial Start Time o'clock Trial Er					End T	d Time: o'clock							
(Trial and time after					g. Add	ltional n	ote: the	compi	iete trial i	is cond	luded i	after the	e awaro	ts prese	ntation)		
acklayers;																		
ame: Joe Tracker	N	ame:					Nan	ne:					Name					
SSCC#/Expiry 4568/118	G	SSCC #	/ Expiry	9):			GS	SCC#/	Expiry				GSSCC # / Expiry					
o, of tracks laid / Level dPO2 / 1xIPO3	N	s. of tree	oks laid/	Lavel	1		No.	of track	s laid / Le	twe/			No. of	tracks is	nd/Lev	red.		
rotection Helpers:	-10												0					
sme: Chris Helpsalot	N	ane:					Non	10:					Name					
SSCC # / Expiry : 3456 / 118	G	SSCCA	/ Empiry	100			GS	SCC#/	Expiry				GSSC	C#/Ex	piry			
o. of dags worked / Level dP01 / 1xlP02 / 1xlP03	N	b. of do	gs worke	d/Leve	n/		No.	of dags	worked /	Lovel			No. of	dogs wo	orked/L	eve/		
be completed by Judge. Plea attoo/MC Check: The tattoos/M ad corresponded / did not	Ca of	all the	dogs p	resent	ed we	re easi				epancie	s during	the <u>tat</u>	tooMC	check.	ndicate:	name a	nd reg.r	10.7

Signature of Judge

Signature of Trial Manager / Secretary
Distribution: 1) GSSCC 2) Local Club 3) Judge(s)



Page 2, 3: REQUIREMENTS & ELIGIBILITY

Only dogs that appear healthy, and can be identified by a tattoo or microchip can be exhibited in a trial. Before being permitted to participate in a trial, each dog must pass a test of impartiality and sureness.

The evaluation of self-confidence and impartiality will take place throughout the entire trial. A dog is to be dismissed from the trial if it demonstrates faulty temperament during the trial, even if the initial test for impartiality was positive.

Page 10: PRINCIPLES OF THE TEMPERAMENT TEST

The temperament test must take place before the beginning of the trial (except at national events). The location of the test must not be on the performance field. The test can be done at the tracking field or an adjacent field. Dogs are to be brought on a slack heeling lead (not tracking line and harness). No commands are to be given.

The dog must be able to be touched.

The following standards are to be observed in the test:

- •A systematic test of the temperament is to be avoided.
- •It is the judge's choice how the sequence of events is organized.
- •The inspection and verification of the tattoo number/microchip number is an essential part of the temperament test.
- •Dogs must be able to be touched by the judge.

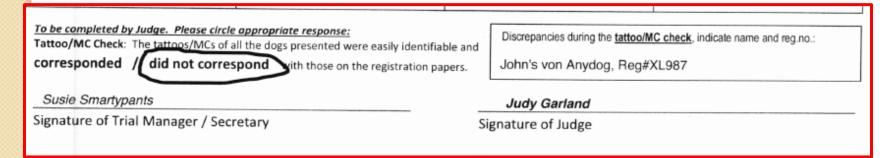
The temperament evaluation occurs not only at the beginning of the trial, but continues throughout the entire trial. A dog that has passed the pre-trial portion of the temperament test may still be eliminated from the trial if that dog shows faulty temperament during the course of the trial. If the judge observes unsatisfactory character, he must test the dog carefully according to the trial rules (for example, in the gunshots). Repetitions to this purpose are permitted.

CONDUCTING THE TATTOO CHECK

The judge has to verify in the trial documents that the tattoo/microchip check was conducted. If the tattoo mark is not clearly discernible, in all cases the identifiable marks are to be recorded. The tattoo number must agree with the pedigree/scorebook submitted by the handler. In the case of difficulties in the appearance of the tattoo (illegibility of the numbers for example), the trial paperwork is to include an appropriate remark. Owners of dogs that are micro-chipped are responsible for providing the necessary equipment for the identity check.



Double check to make sure the Judge completes this last section of the Trial Summary. Circle the appropriate response and, in the case of a dog with tattoo number which did not match the Reg. papers, fill in the dog's name and registration #.



Once you ensure that the sections have all been completed, you and the Judge sign at the bottom

	No.	Dog's Name John's von Anydog		Breed	Current Title	(Tattoo) or MC-# 3XL003	Registration # XL987		
77	1	Birthdate (M / D / Y) Male X 2/11/13 Female	^ _	0	с	TSD Motor:	Total Segre PCLSS		
		June 6'17	Title Presented BH	Teysperacien (Pass) F		THE AWARDED: 10/Hotes	schol igtoholog oub		
		John Rottin Handler's Name	GSSCC # / Expiry 3211 / 1/18 GSSCC # / Expiry	Address (City/To Fickle, ON Address (City/To			Everyonewins IPO Club		
Judge com	PIE No. 2	Dog's Name Super vom Dogst		Breed GSD	Current Title BH	Tation or (MC-A) 90000012300789	Registration # XL965		
	_	Berhdate (M / D / Y) Male X Mary 20*14 Female	* 78	°73	° /	TUE AWARDED: NOW	1618 300M		
		June 6/17 Owner's Name	IPO 1 GSSCC#/Expiry	Pass Address (City/To	Fail	YES NOW Chiseum	(3791 (0.0)		
		Betsy Rottin Hander's Name	3211 / 1'18 GSSCC # / Expiry	Fickle, ON Address (City/R	own, Province)		Everyonewins IPO		
	No.	Dog's Name		Breed	Current Title	Tattoe or MC #	Registration #		
		Distindent (M / R / Y) Main Persists Date Presented	Table Pre-Shrood	Temperame	ort Test T	TOT AWARDED: Note	GSSCC Score		
	ı			Pass	501 10	YES NO			



Official Trial Documents: TRIAL SUMMARY sheets Do NOT staple or fold the paperwork sent to GSSCC

GSSCC Policy Manual s.1(j): the four (4) copies of the trial results shall be distributed in the following manner:

- (i) the original* is sent to the GSSCC
- (ii) two copies are kept by the presiding Judge(s)*
- (iii) final copy kept by the Trial Manager

*If you have an **SV Judge** who requires receipt of an **original** Trial Summary and you won't have time to photocopy the original before the Judge leaves, make and use two (2) original Trial Summaries - one for the SV Judge and one to use for making copies for distribution after the Trial. **Make sure that each original is marked up and signed**

GSSCC Scorebooks

Page I: ensure that the book has a number (upper left corner) / a stamp (raised impression) and a sticker on the back of the cover (indicating that the dog's pedigree is on file)

If none of this has been completed the book can be submitted w/the trial paperwork for registration.

*ensure that Page I has been completed:

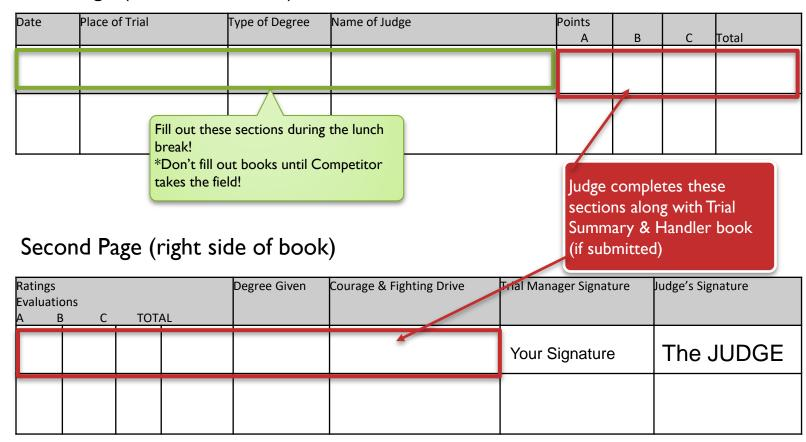
- >Dog's info: sex / breed / name (registered or call name) / Registration # circle registry (ie: CKC) / tattoo and/or microchip #s
- >Who issued the book / their position / on which date and by which club.
- Page 2: Pedigree information including dog's date of birth

Page 20 (back page): the name of the owner of the dog / their FULL return mailing address with a signature must be completed before sending the book to the GSSCC

*Affiliate club members (DVG, AWDF, FCI, VDH...) who enter GSSCC trials may do so using affiliate score books, validated/stamped by club

GSSCC Scorebooks: Performance Certificates, Page 11+

First Page (left side of book)



GSSCC Handler Book (to calculate points for Sports Medals)

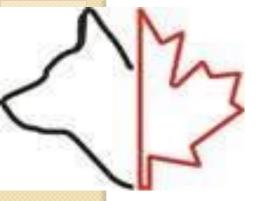
Handler Books need only be filled out for those who pass, so unfortunately cannot be done ahead of time. Quickly fill out book (points are in the back) while finishing up paperwork and hand to Judge for signature.

Left side of book

DATE	NAME OF DOG	LOCATION OF TRIAL	TITLE	Α	В

Right side of book

С	TOTAL	RATING	MEDAL POINTS	JUDGES SIGNATURE



LESSON 3 DAY OF THE TRIAL

The Trial Manager is responsible for every aspect of the whole trial - remember, it is your signature (along with the judge) which appears on the documents.

Refer to the GSSCC Trial Rules:

Page 6 ...conduct of participants / presentation of membership cards & score books

Page 8/9 ... Duties of Trial Manager* & Responsibilities

Page 12 ...selection of tracking fields

Page 64 ...responsibilities during the AD test

(page numbers may vary from printed and online Trial Rules version)



Day of Trial responsibilities

Competitors:

Prior to the Handler Meeting: verify original documents, tattoo or microchip (if you have not done so at Open Practice). As competitors arrive they are required to show you their original documents and GSSCC membership card. This is also the perfect time to verify that the dog's identification (Reg'd Name, microchip/tattoo) corresponds to the entry form.

*What can be done if you discover that the dog's tattoo/microchip # does NOT correspond with that on the registration/pedigree or entry form?

Scoreboard: add any missing names

Starting the Trial:

- Give the list of competitors to the Judge for the **Handlers' Meeting**.
- Ask the Judge how he would like to receive the field sheets and where you should be (on the field) during each performance (some Judges like you to be close at hand others prefer that you are off to the side but still visible).
- Have Judge's Field Sheets organized in the order of performance and on hand just in case the Judge needs to refer to them during the meeting.
- Have extra pens/sharpened pencils on hand. You should have a weather proof clipboard/portfolio for field sheets. Water should be available for the Judge, Helper(s), Tracklayer(s) and Group members.
- Have an umbrella (which you will carry to protect the Judge) and a plastic cover for Judge's clipboard in case of rain.

Make sure the Handlers all know the order of performance.



Tracking

Ensure that you have a microchip scanner with a fully charged battery available in case the handler does not have their own.

The **temperament test and tattoo/microchip check** must take place before the beginning of the trial (except at national events). The location of the test **must not** be on the performance field. The test can be done at the tracking field or an adjacent field. Dogs are to be brought on a slack lead (not tracking line and harness - although these should be available to be checked).

No commands are to be given.

According to the Rules:

- The Trial Manager must see to it that the dogs are handled in such a way in the tracking fields that wildlife will not be disturbed.
- Before laying the IPO 1 track, the handler must show the articles to the Judge. Only
 the articles described in the Rules or articles of the Judge's discretion are to be
 used.
- The handlers may not be present during the laying of the tracks for IPO 2, 3 / FPr 2, 3 and FH. During the laying of the IPO 1 / FPr 1 track, the dog must remain out of sight.
- Ask if you are to accompany the Judge & Tracklayer out onto the field. If not make sure you are available to assist the Judge during the critiques and that each upcoming Handler is ready to proceed.

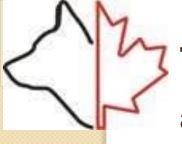


Trial Day

Obedience

Make sure the Trial Field and equipment are ready (pistol is loaded and functioning [spare is available] and a member who is not in the group is prepared to fire it)

- after each critique the Judge may give you back the field sheets for safe keeping
- Remove any sheets for dogs who are DQ'd (and keep separate) as they are not permitted to continue any further part of the trial.



Trial Day (completing paperwork as you go along makes wrap-up easier)

During lunch break, begin to get a head start on your paperwork:

- fill out Page 1 of all the Scorebooks: Date / Place of Trial (Club Name) / Type of Degree (title) / Judge's name
- BH exams can be written during lunch / check with the Judge as to when these are to be marked

This the ideal time to do a quick check that competitors are aware of trial order and to answer any questions or concerns / Helper(s) and the field are prepared - **JUMPS ARE OFF THE FIELD**.

Make sure your Judge has had lunch and is ready to mark the field for Protection and that the field sheets are ready for the Judge in the appropriate order.



Trial Day

Protection

Only the Judge, Helper(s) and Competitor are permitted on the protection field.

If the club has a portable sound system for critiques, make sure it is ready and in position for the Judge.

Notify the upcoming team to get ready during the critique. Ensure the Handler has the correct leash & collar and has left a 'toy' behind and not (accidentally) stuffed into a pocket.



Trial Day: Wrap-up

Awards Presentation

- you and the Judge check the various scores to determine trophy recipients
- assemble the awards and notify the competitors that the Judge will be finishing the paperwork after the Awards Presentation. Scorebooks will be returned once they are all completed.

Completing the Paperwork

- assemble Trial Summary sheets, Scorebooks and Handler Books in trial order (BH / IPO titles / all other titles)
- check that the Impartiality Test/Tattoo, Microchip Check section has been circled and completed.

Trial Summary Sheets - the Judge is to fill in the official sections: Impartiality Test, scores, TSB, Total Score, Title Awarded and any Notes

Hand the Judge the Scorebook and Handler book for the same Handler to be completed and signed by both the Judge and you

- As each Competitor is complete, refer to your Handler Checklist to determine what documents were handed in to be returned (books, GSSCC card, original documents, etc)
- New Scorebooks which are to be submitted with the trial paperwork should be put into your file *make sure that all sections have been completed by the Handler including the return address in the back
- Double check the Trial Summary chart to make sure the math is correct
- Trial Documents must be sent to the GSSCC, trial paperwork chairperson within two weeks of the trial or a late filing fee will be sent to the club.
- IF SENDING BY XPRESSPOST PLEASE DO NOT SEND "SIGNATURE REQUIRED"



Summary

Trial Manager defined / duties & responsibilities in order to follow GSSCC Policy/Procedure & Rules

have a copy of the GSSCC Policy/Procedure & Trial Rules on hand

Essential Trial Documents / where to get them / Judge's Field Sheets / GSSCC membership (pre-requisite for all Canadian Competitors)

- the importance of the Trial Summary
- Impartiality tests & Tattoo/Microchip checks

Duties during the Trial / Wrapping up / Document Distribution

- you are the Judge's assistant always be professional, have a keen attention to detail & effective communication
- provide original Trial Summary to an SV Judge

Checklists and cross-referencing

the benefits of staying organized

Knowledge of the rules in order to affect timely solutions to various situations which will arise at a trial



Lesson 4:Requirements for Certification at a Seminar

- Complete the Trial Manager Program
- Achieve minimum 70% grade on testing.
- Answer test questions and complete the Trial Summary Sheet properly for 5 dogs.

Good Luck!



Developed for the GSSCC by Racine Hyatt GSSCC #3891